MONTHLY MEMBERSHIP PROGRESS REPORT

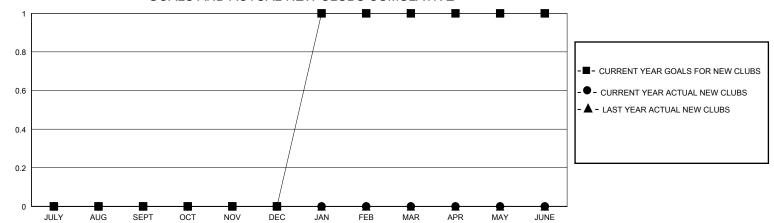
District 4 A1

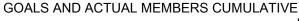
Results as of: 5/31/2020

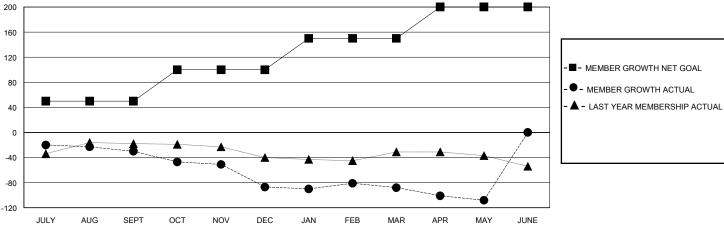
(CATION CALIFORNIA	GMT CA

Clubs RESULTS FOR 2019-2020				Members			
				RESULTS FOR 2019-2020			
QUARTER	NEW CLUB GOAL	NEW CLUBS	DROPPED CLUBS	QUARTER MEMB	ER GROWTH NET GOAL	MEMBER GROWTH ACTUAL	DROPPED MEMBERS ACTUAL (including transfers)
JULY/AUG/SEPT	0	0	1	JULY/AUG/SEPT	50	68	84
OCT/NOV/DEC	0	0	1	OCT/NOV/DEC	50	28	82
JAN/FEB/MAR	1	0	0	JAN/FEB/MAR	50	47	41
APR/MAY/JUNE	0	0	0	APR/MAY/JUNE	50	3	22

GOALS AND ACTUAL NEW CLUBS CUMULATIVE







DROPPED CLUBS: 2		37 CLUBS OF 55 ADDED 1 OR MORE NEW MEMBERS	GENDER DISTRIBUTION MALE 1,465 (78.81%) FEMALE 394 (21.19%)		
DROPPED MEMBERS			FLIVIALE	334 (21.1370)	
DECEASED	33	CLICK HERE FOR CUMULATIVE	TOTAL FAMILY UNIT MEMBERS		294
CLUB CANCELLED 7 OTHER 189		MEMBERSHIP DATA	FAMILY MEMBERS PAYING HALF		150
TOTAL	229		5525		